## Dimension Light Grids - DS1

### **DATALOGIC**



DS<sub>1</sub>

AREAscan™ detection and measurement light grids

with analog output

• 4 mm resolution and 1 ms response time

- 100 to 300 mm controlled height
- Operating distance up to 4 m
- PNP digital and 0-10 V analog outputs
- Adjustment trimmer

#### **APPLICATIONS**

- -Processing and Packaging machinery
- -Food, Cosmetic, Pharmaceutical
- -Electronics and mechanical assembling
- -Conveyor lines and sorting systems









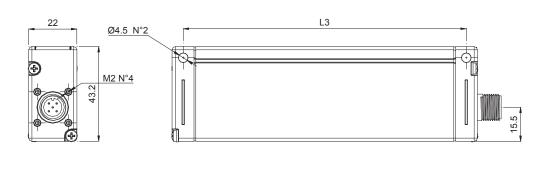
DS1			
Light array (controlled height)	100300 mm		
Resolution	47 mm		
Number of beams	1648		
Light emission	IR LED		
Response time	12,75 ms		
Setting	Trimmer		
	0,150,8 m (SD)		
Operating distance		0,152,1 m (LD)	
		0,24 m (HD)	
	Vdc	24V +/- 15%	
Power supply	Vac		
	Vac/dc		
	PNP		
	NPN		
Output	NPN/PNP		
	relay		
	other	010 V Analog output	
	cable		
Connection	connector	•	
	pig-tail		
Approximate dimensions (mm)		22x43x(150/350)	
Housing material	aluminium		
Mechanical protection		IP65	



### 

TECHNICAL DATA					
Power supply	24 Vdc ± 15%				
Consumption on emitter unit (TX)	150 mA max.				
Consumption on receiver unit (RX)	50 mA max. load excluded				
Light emission	IR LED 880 nm				
Setting	adjustment trimmer (mod. DS1PV)				
Indicators	yellow OUTPUT LED				
	green POWER ON LED				
Output	PNP; analog output				
Output current	100 mA max.				
Saturation voltage	1,5 V max.				
Response time	1 - 2,75 ms				
Connection	M12 4-pole connector (TX), M12 5-pole connector (RX)				
Dielectric strength	500 Vac, 1 min between electronics and housing				
Insulating resistance	>20 MΩ, 500 Vdc between electronics and housing				
Mechanical protection	IP65 (EN 60529)				
Vibrations	0,5 mm amplitude, 10 55 Hz frequency, for every axis (EN60068-2-6)				
Shock resistance	11 ms (30 G) 6 shock for every axis (EN60068-2-27)				
Housing material	black electro-painted aluminium				
Lens material	PMMA				
Operating temperature	0 50 °C				
Storage temperature	-25 70 °C				
	300 g (mod. DS1010)				
Weight	400 g (mod. DS1015)				
	600 g (mod. DS1030)				

### **DIMENSIONS**



							00		M12
	L1	L2	L3	#	-	1			7,
DS1-010	150.1	107	129.1			L2	24		10.8
DS1-015	200.1	157	179.1		-	•	-	_	-
DS1-030	350.1	307	329.1			L1			





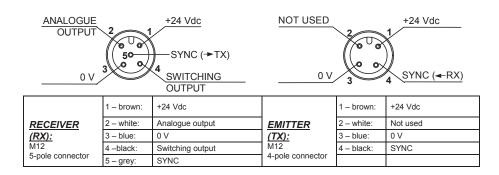
## Dimension Light Grids - DS1 \*DATALOGIC

#### INDICATORS AND SETTINGS (TRIMMER VERSIONS)

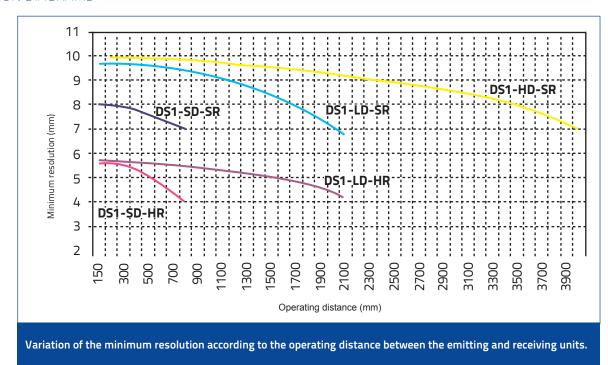


#### **CONNECTIONS**

#### M12 CONNECTOR



#### **DETECTION DIAGRAMS**









# Dimension Light Grids - DS1 💠 🗪

## 51 **ODATALOGIC**

#### MODEL SELECTION AND ORDER INFORMATION

OPTIC FUNCTION	OPERATING DISTANCE	SETTING	CONTROLLED HEIGHT & RESOLUTION	MODEL	ORDER NO
	0,8 m	n/a	100 mm (res.: 7 mm)	DS1-SD-SR-010-JV	957701170
			100 mm (res.: 4 mm)	DS1-SD-HR-010-JV	957701200
			150 mm (res.: 7 mm)	DS1-SD-SR-015-JV	957701180
			150 mm (res.: 4 mm)	DS1-SD-HR-015-JV	957701210
			300 mm (res.: 7 mm)	DS1-SD-SR-030-JV	957701190
	2 m		100 mm (res.: 7 mm)	DS1-LD-SR-010-JV	957701130
			100 mm (res.: 4 mm)	DS1-LD-HR-010-JV	957701120
Measurement			150 mm (res.: 7 mm)	DS1-LD-SR-015-JV	957701150
light curtain			150 mm (res.: 4 mm)	DS1-LD-HR-015-JV	957701140
			300 mm (res.: 7 mm)	DS1-LD-SR-030-JV	957701160
		Adjustment trimmer	100 mm (res.: 7 mm)	DS1-LD-SR-010-PV	957701250
			150 mm (res.: 7 mm)	DS1-LD-SR-015-PV	957701260
			300 mm (res.: 7 mm)	DS1-LD-SR-030-PV	957701270
	4 m	n/a	100 mm (res.: 7 mm)	DS1-HD-SR-010-JV	957701220
			150 mm (res.: 7 mm)	DS1-HD-SR-015-JV	957701230
			300 mm (res.: 7 mm)	DS1-HD-SR-030-JV	957701240

#### **CABLES**

ТҮРЕ	DESCRIPTION	LENGTH	MODEL	ORDER No.
		3 m	CS-A1-02-G-03	95A251380
	4-pole, grey, P.V.C.	5 m	CS-A1-02-G-05	95A251270
		10 m	CS-A1-02-G-10	95A251390
		3 m	CS-A1-02-U-03	95ASE1120
		5 m	CS-A1-02-U-05	95ASE1130
	4-pole, U.L., black, P.V.C.	10 m	CS-A1-02-U-10	95ASE1140
		15 m	CS-A1-02-U-15	95ASE1150
		25 m	CS-A1-02-U-25	95ASE1160
Axial M12 Connector	5-pole, grey, P.V.C.	3 m	CS-A1-03-G-03	95ACC2110
		5 m	CS-A1-03-G-05	95ACC2120
		10 m	CS-A1-03-G-10	95ACC2140
		3 m	CS-A1-03-U-03	95ASE1170
	5-pole, U.L., black, P.V.C	5 m	CS-A1-03-U-05	95ASE1180
		10 m	CS-A1-03-U-10	95ASE1190
		15 m	CS-A1-03-U-15	95ASE1200
		25 m	CS-A1-03-U-25	95ASE1210
		50 m	CS-A1-03-U-50	95A252700



